



www.BlueFoxGarageDoors.com

ROC 326520

### **Choose Your Insulation**

Good

**Better** R Value 7.7

**Best** R Value 9.7

### 06 Model

A pan-style garage door constructed with a layer of 24-gauge sheet metal. Long-lasting and relatively maintenance-free.

### **Q** CONSTRUCTION:

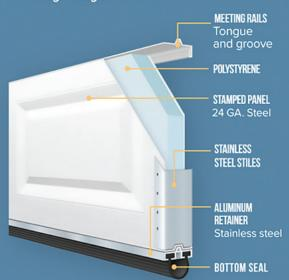
が、2" thick, one-sided Width range: 6'6" - 20'2" Height range: 7'0" - 14'0"



With an added layer of polystyrene insulation and an interior vinyl backer.

### **SOLUTION:**

がり 2" thick, polystyrene vinyl back Tog-L-Loc fastening system Width range: 6'6" - 20'2" Height range: 7'0" - 14'0"



Highest level of R-values and insulation with unequaled climate control and sound barriers.

### **CONSTRUCTION:**

2" thick, polystyrene vinyl back Tog-L-Loc fastening system Width range: 6'6" - 20'2"

Height range: 7'0" - 14'0"

SANDWICH PANELS POLYSTYRENE STAMPED PANEL 27 GA. Steel STAINLESS STEEL STILES ALUMINUM RETAINER Stainless steel **BOTTOM SEAL** 

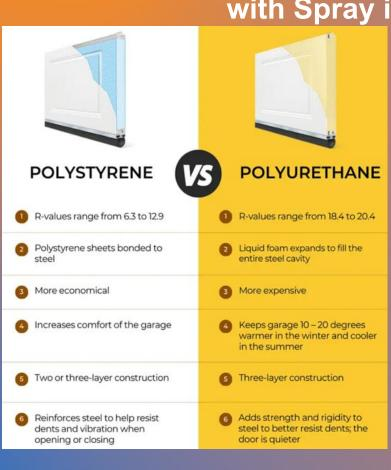


### **Elite/Premium Insulation**

**R-Value 18.4** 

For This Option: Please Reference the Safeway Ambient Series

Same construction as the BEST option BUT with Spray in Polyurethane Foam



### **Benefits:**

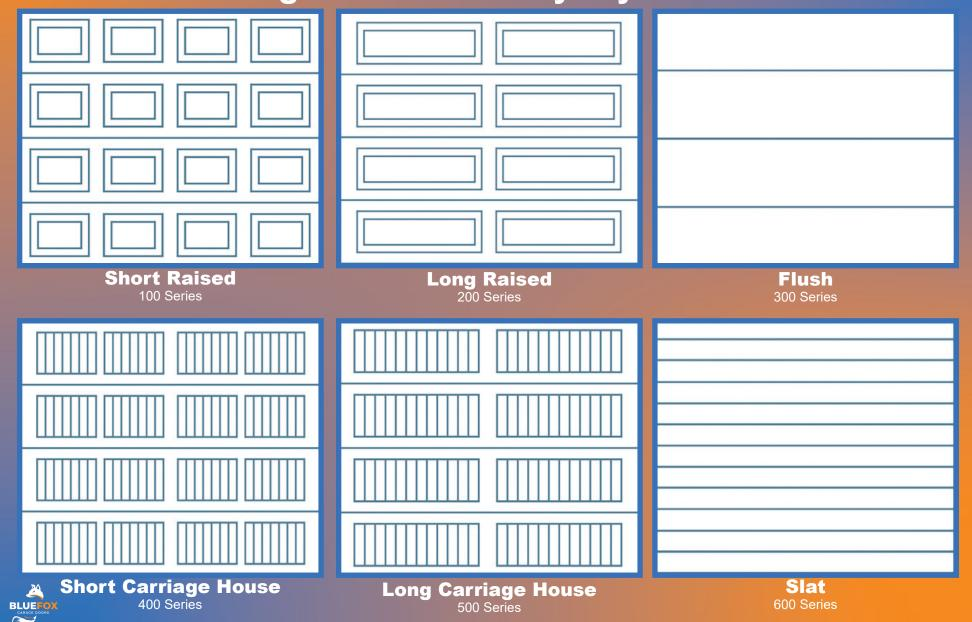
- Double the R Value
- MORE Temperature Control
- Quieter Operation
- Longer Life



**Expanding Rigid Foam** 



# Choose Your Design Designs To Match Any Style Home




# **Design Visual**





Flush 300 Series Slat 600 Series

### **Choose Your Color**





Colors may vary. Please refer to Swatch Book for accuracy.
\*Upcharge for Premium Wood Tones.

# Upgrade Option: Choose Windows & Glass Treatments



Clear



**Obscured** 



**Acid Etched** 



**Grey Tinted** 




\*All glass finishes come in Tempered and Insulated Options

## **Upgrade Option:**

**Choose Short or Long Window Inserts** 

### **Short Inserts**



Plain




**Stockton** 



Cascade



Waterton



Stockbridge



**Prairie** 

### **Long Inserts**





2 Piece Arched Stockbridge





**2 Piece Arched Stockton** 



Cascade



**Prairie** 




Straight Stockbridge



Stockton 8 Square



Stockton 4 Square



Plain





# **Upgrade Option:**

**Decorative Hardware (Magnetic)** 











**1.75" Clavos** (Set of 10)

12" Spade





# **Door Overview**

Rating	Good	Better	Best	Elite
R-Value	X	7.7	9.7	18
Door Thickness	2"	2"	2"	2"
Construction Style	Steel	Ste + Ins + Vin	Ste + Ins + Ste	Ste + Ins + Ste
Steel Thickness	24 Ga	24 Ga	27 Ga	27 Ga
Insulation Type	X	Polystyrene	Polystyrene	PolyURETHANE
Wood-Grain Embossed			<b>/</b>	<b>*</b>
Window Inserts & Glass	Optional	Optional	Optional	Optional
Paint Finish Warranty	15 Years	25 Years	25 Years	25 Years
Hardware Warranty	3 Years	3 Years	3 Years	3 Years

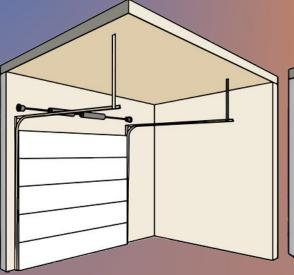


# **Track Types**

**Determined by the Available Headroom** 

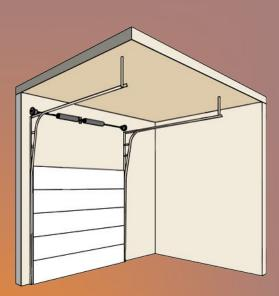
**Standard Radius** 

**Low Headroom With Front Mount Spring** 



- Headroom: 12-inch radius = 12 inches required, 15-inch radius = 14.25 inches required
- Sideroom: 4.5 inches required
- Backroom: Door Height plus 16 inches required.
- Headroom: 9 inches required
- Sideroom: 4.5 inches required
- Backroom: Door Height plus 23 inches required.

### **High Lift**



- Headroom: High lift plus 9.5 inches required
- · Sideroom: 4.5 inches required
- Backroom: Door Height plus 16 inches required

### **Vertical Lift**



- Headroom: Door Height plus 12 inches required
- · Sideroom: 4.5 inches required
- Backroom: 23 Inches Required



# **Choose Your Motor**

Model Number	84505R	87504-276	98022
Motor Type	DC	DC	DC
Drive Type	Belt Rail	Belt Rail	Direct
Smart Phone Control			<b>/</b>
Integrated Camera			×
Lighting	Dual LED	LED Light Ring	LED Plug In
Lumens	1,500 Lumens	2,000 Lumens	1,500 Lumens
Soft Start/Stop	<b>\</b>		$\checkmark$
Remote	3 Button	3 Button	3 Button
Wall Control	Basic	LCD Menu	LCD Menu
Time-to-close	×		
Motion Lights	×		$\checkmark$
LCD Menu	×		
Battery Backup	×		$\checkmark$
2nd Remote	X		×
Key Pad	×		×
Deadbolt Slide Lock	X	×	
Motor Warranty	Lifetime	Lifetime	Lifetime
Parts Warranty	1 Year	5 Years	5 Years
Accessory Warranty	1 Year	1 Year	1 Year
Notes			Certain Applications



## **Common Door Repairs**

### **Bundle and Save \$**

We love our customers but we don't want to see you often for a different repair. Often when we replace one part, the new part will outlast the other remaining moving components. Bundling together these repairs costs more upfront but will **SAVE** \$ over time for other upcoming repairs. While we have the system apart it is much cheaper to replace parts at the same time.

Average Cost of Each Repair: \$200-\$500 Average Cost for As Needed: \$1,200-\$1,800

Rollers **Springs Cables Parts** Connects the Reduce friction Helps the Does the heavy springs to the lifting, makes in the system, door move **Function** any door feel allows the smoothly in both door, so they lighter can help lift the assembly to directions door rotate Plastic center Standard Basic nylon **Standard** 10,000 cycles braided wire roller bearing 13 ball bearing 50,000 - 75,000 Heavy duty Steel center Ours high cycle braided wire bearing with dust cap 10 Years Parts 10 Years Parts 10 Years Parts 10 Years Parts Warranty 1 Year Labor 1 Year Labor 1 Year Labor 1 Year Labor



### **Common Motor Repairs**

### Replace vs Repair

The average life expectancy of a frequent use motor can be anywhere between 10-20 years. Electronics are usually the 1st to fail.

We love our customers but we don't want to see you often for a different repair. When we replace one part, the new part will outlast the other remaining components. Opting for a replacement costs more upfront but will **SAVE** \$ over time for other upcoming repairs. If you have us repair each part as the motor ages it would end up costing more than a replacement.

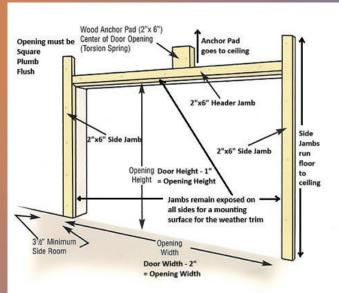
**Average Cost of Each Repair: \$200-\$400** 

Average Cost for As Needed: \$1,200-\$1,500

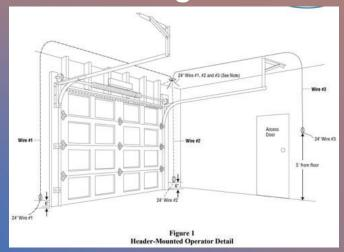
	Logic Board	Sensors	Gear & Sprockets	Parts
Function	Serves as the brain of the unit. Circuit board controls operation	Safety feature that prevents the door from closing on objects	Turns gears to allow the door to open or close	Belt/chain, trolley, capacitor, travel module, etc
Warranty	1 Year Parts & Labor	1 Year Parts & Labor	1 Year Parts & Labor	1 Year Parts & Labor



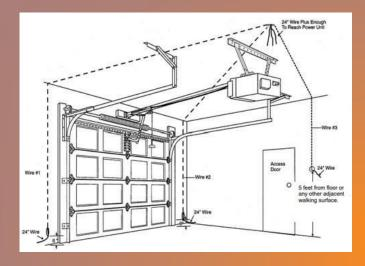
# Specifications Opening Preparation



### **Motor Wiring-Jackshaft**



### **Motor Wiring-Ceiling**









Get a Free Quote Today!

